(F) Notice de montage FLIPLUS

Avant assemblage, lire attentivement, en complément du présent document, la « notice de montage, d'utilisation et d'entretien », réf. NMU-FR-06-01, jointe.
Assurez-vous que le sol est de qualité suffisante, plan, et qu'il peut recevoir la charge nécessaire.

①

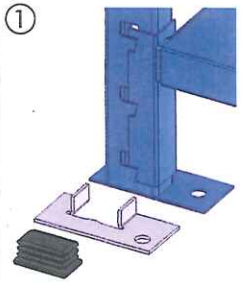

Pieds

- Plastique
- Platine galvanisée
- Platine soudée

②

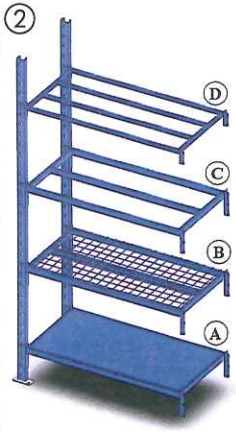

③

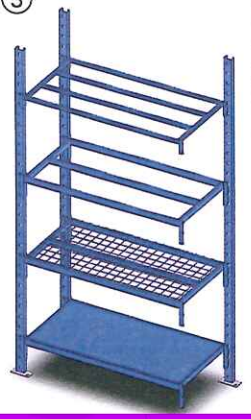

④

(GB) FLIPLUS Assembly Instructions

Before assembling, added to this document, please read carefully the « Using and maintenance Instructions » document Ref. NMU-GB-06-01, enclosed.
Check that the floor is adequate, flat and can support the load.

①

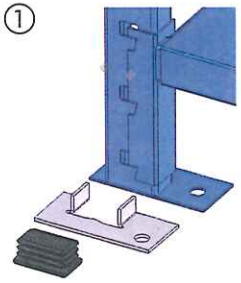

Feet

- Plastic
- Galvanised metal foot
- Welded metal foot

②

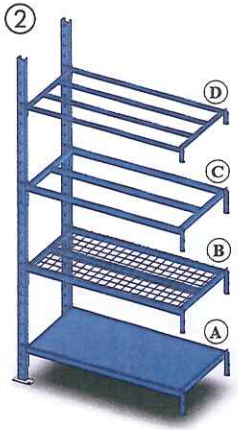

③

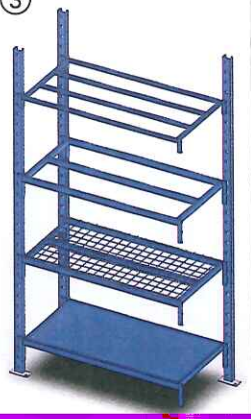
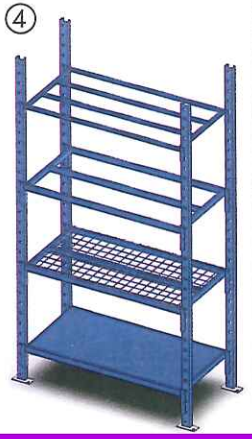
④